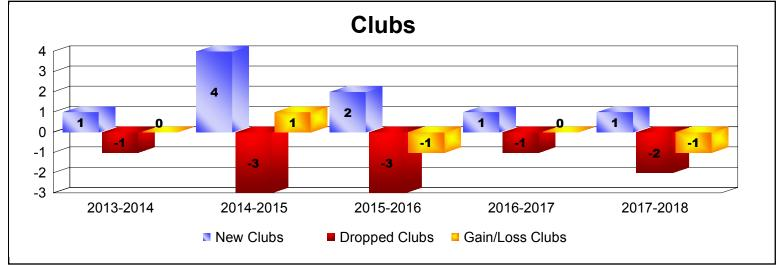
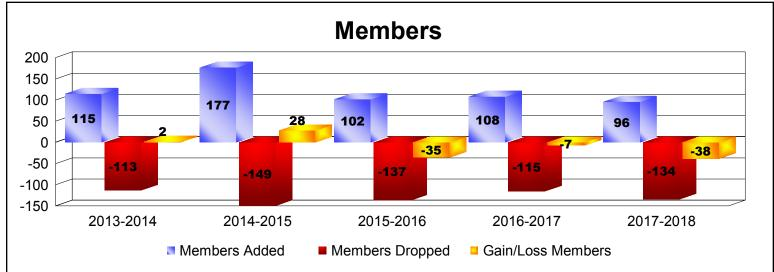
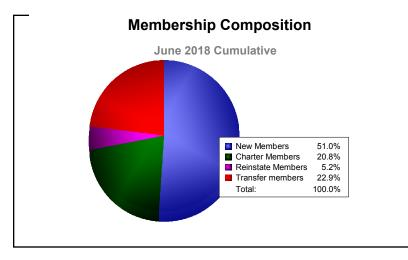
District 103IP

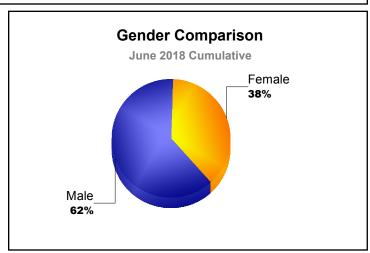
As of June 2018 Cumulative

Year	New Clubs	Dropped Clubs	Gain/ Loss Clubs	New Members	Charter Members	Reinstate Members	Transfer Members	Total Member Added	Total Members Dropped	Gain/ Loss Members
2013-2014	1	-1	0	61	29	2	23	115	-113	2
2014-2015	4	-3	1	30	103	0	44	177	-149	28
2015-2016	2	-3	-1	44	45	6	7	102	-137	-35
2016-2017	1	-1	0	66	22	7	13	108	-115	-7
2017-2018	1	-2	-1	49	20	5	22	96	-134	-38
Average	2	-2	0	50	44	4	22	120	-130	-10









MBR0065 Page 1 of 1 8/27/2018 9:27:57AM